

FROM ACCESS TO ACHIEVEMENT

Examining The Higher Education Act

AARON BROWN, PHD


EXECUTIVE VICE PRESIDENT, COUNCIL FOR OPPORTUNITY IN EDUCATION

coenet.org Fall 2024



WE-DEMAND OUR DARRENT TO O Four years of SCHOOL education.

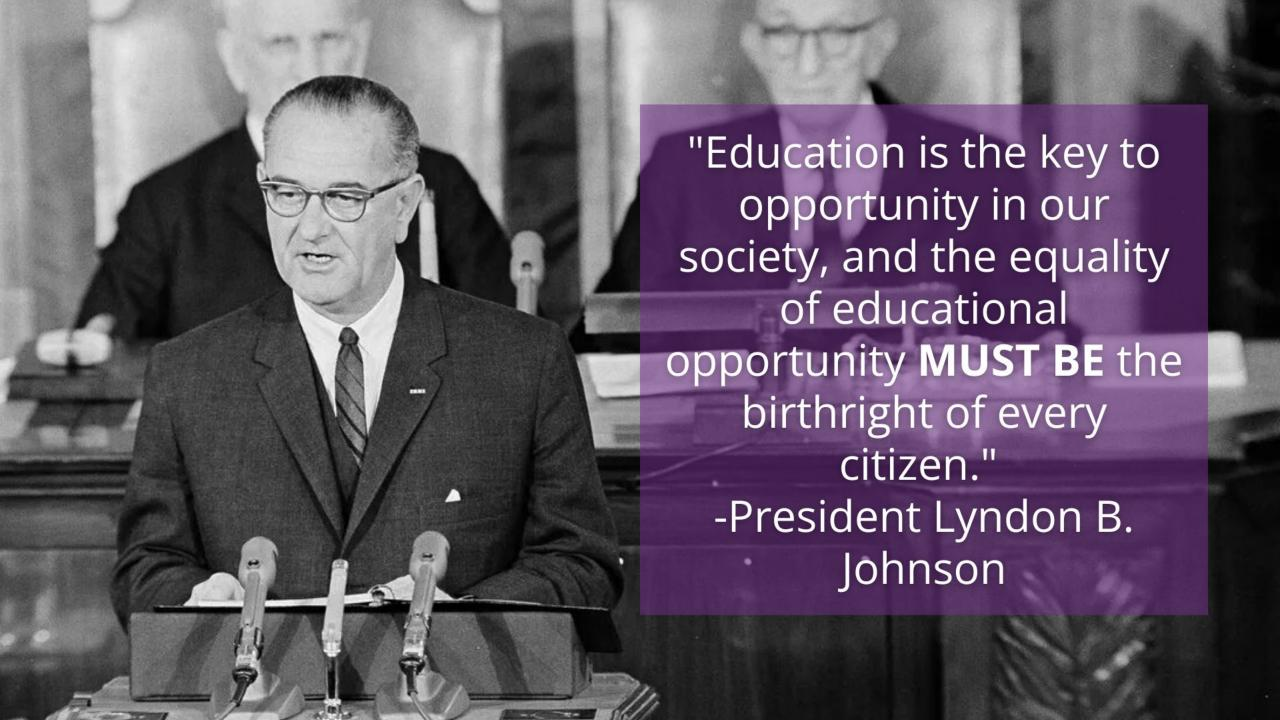




Lays Groundwork for LBJ to Usher in "War on Poverty"



Joint Address to Congress, March 15, 1965
Available at https://www.youtube.com/watch?v=qfT03Ihtlds





Social, Racial and Economic Unrest in the 1950s and 1960s

1968 1954 1963 1965 September - United April - Assassination of May - Brown v. Board August – March on Farm Workers strike in Rev. Dr. Martin Luther of Education of Topeka Washington for Jobs & California. King, Jr. Decision Freedom November -December -Assassination of 1968 Montgomery Bus President John F. March – East Los Kennedy, Jr. Boycott Angeles Walkouts Begin

1963

1955





LOW-INCOME & FIRST-GENERATION











THE IMPACT OF THE HIGHER EDUCATION ACT (HEA) SINCE 1965

>2X

COLLEGE ENROLLMENT IN THE U.S. MORE THAN DOUBLED SINCE THE HEA'S INTRODUCTION

Expanding Access to College 1965 Enrollment: 6 million students **2020 Enrollment:** 19 million+



PELL GRANT RECIPIENTS

Pell Grants have been a crucial support for low-income students.

1973: 176,000 students **2022**: 6.4 million students

THE COLLEGE DEGREE ROI

The wage gap between college graduates and high school diploma holders has widened significantly, highlighting the life-changing **value of a degree.**

FEDERAL FINANCIAL AID PROGRAMS

Need-based grants, work-study, and federal student loans have made college more affordable for **millions**.

STUDENT SUPPORT PROGRAMS (TRIO, GEAR UP)

Providing guidance and resources for **first-gen and low-income students** to succeed in college.

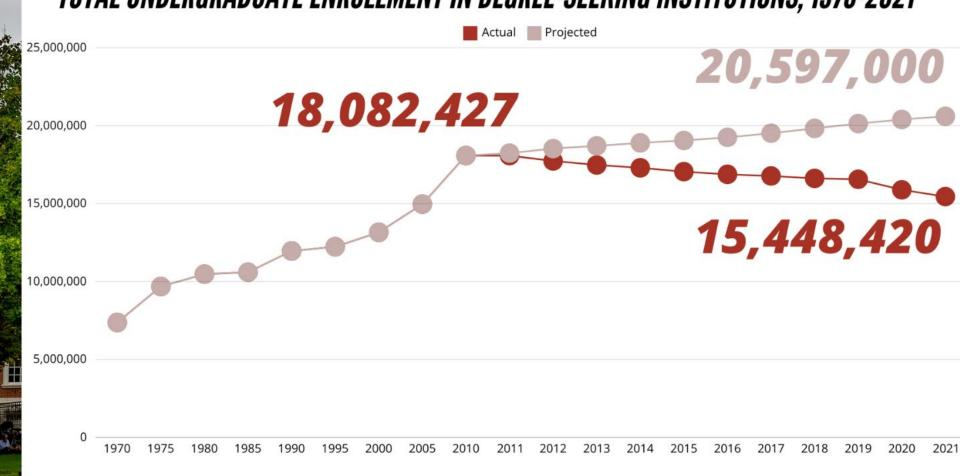


ACTUAL AND PROJECTED*

*NCES Projections of future enrollment in 2012 Source: NCES/IPEDS



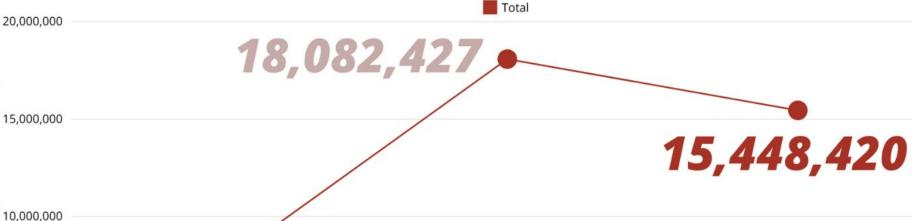
TOTAL UNDERGRADUATE ENROLLMENT IN DEGREE-SEEKING INSTITUTIONS, 1970-2021



THIS HAS NEVER HAPPENED BEFORE



TOTAL UNDERGRADUATE FALL ENROLLMENT IN DEGREE-SEEKING INSTITUTIONS, 1970-2021



7,368,644

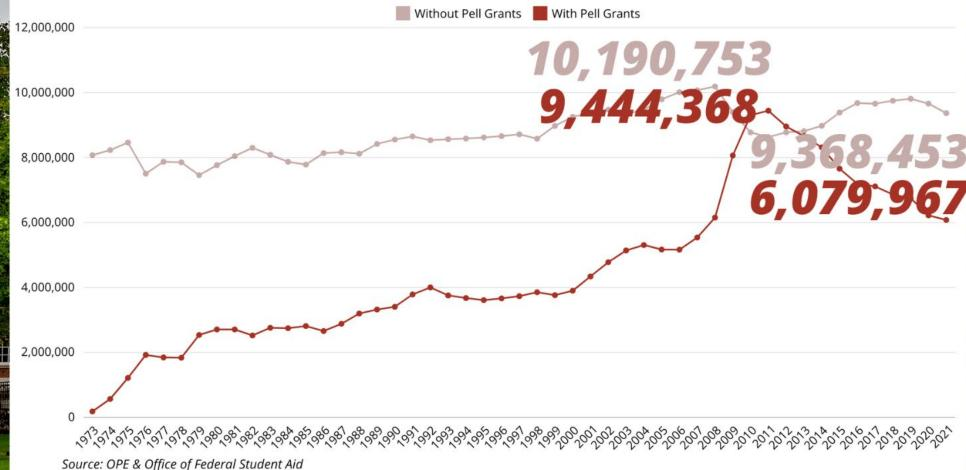
1970 2008 2021

Source: NCES/Digest of Education Statistics

WHO IS NO LONGER ATTENDING?



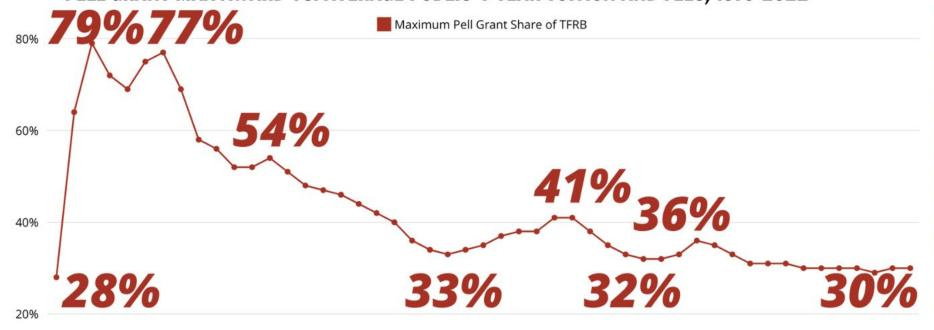
Number of undergraduate enrollment with Pell Grants and without Pell Grants, 1973-2021



THE SHRINKING VALUE OF PELL GRANTS



PELL GRANT MAX AWARD VS. AVERAGE PUBLIC 4-YEAR TUITION AND FEES, 1973-2022



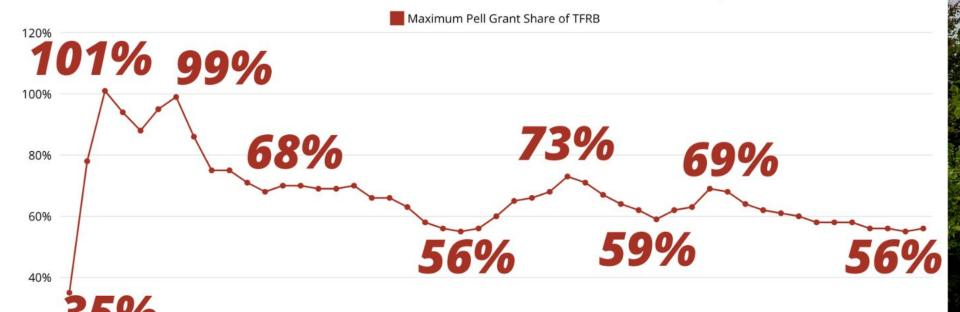


Source: Digest of Education Statistics

THE SHRINKING VALUE OF PELL GRANTS



PELL GRANT MAX AWARD VS. AVERAGE PUBLIC 2-YEAR TUITION AND FEES, 1973-2022





Source: Digest of Education Statistics













SAVE THE DATE

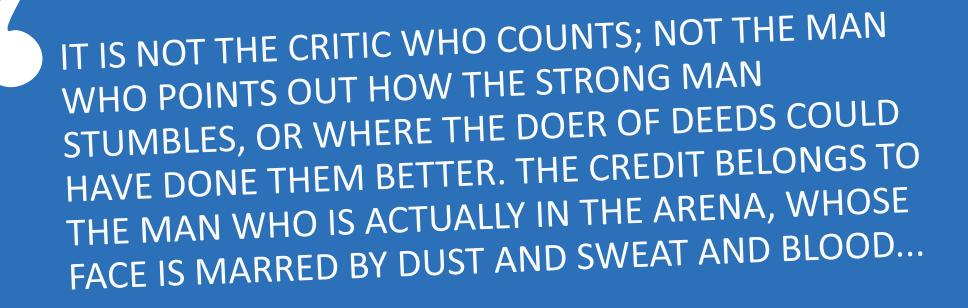
MARCH 16-19 CAPITOL HILL













... WHO SPENDS HIMSELF IN A WORTHY CAUSE; WHO AT THE BEST KNOWS IN THE END THE TRIUMPH OF HIGH ACHIEVEMENT, AND WHO AT THE WORST, IF HE FAILS, AT LEAST FAILS WHILE DARING GREATLY

77





FROM ACCESS TO ACHIEVEMENT

Examining The Higher Education Act

AARON BROWN, PHD

EXECUTIVE VICE PRESIDENT, COUNCIL FOR OPPORTUNITY IN EDUCATION

coenet.org Fall 2024